

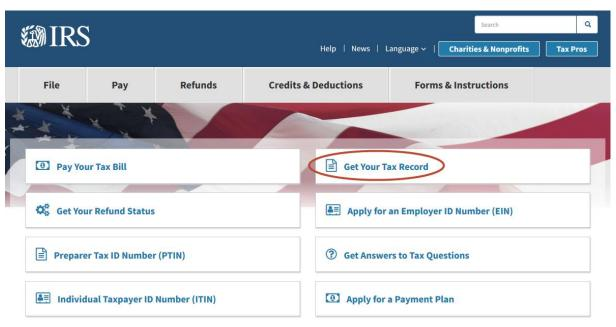
FINANCIAL AID AND SCHOLARSHIPS OFFICE IRS TAX RETURN TRANSCRIPT REQUEST PROCESS

TAX FILERS CAN REQUEST A TAX RETURN TRANSCRIPT FROM THE IRS, FREE OF CHARGE, IN ONE OF TWO WAYS ON THE IRS WEBSITE WWW.IRS.GOV:

PRINT A TRANSCRIPT:

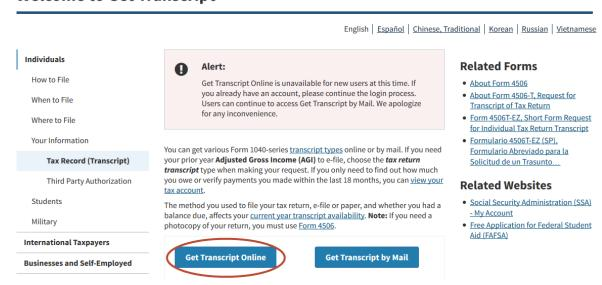
Please note that "Get Transcript Online" is **unavailable for new users** at this time. If you already have an account, you can continue with this process. If you do not have account, continue to Online Request for Mail Delivery.

1. Click "Get Your Tax Record"



2. Click "Get Transcript Online"

Welcome to Get Transcript



3. Log into your account



At this time, new user registration is only available for Online Payment Agreement, e-Postcard, and FATCA Qualified Intermediary System. New users cannot register to access Get Transcript Online, View Your Account, Identity Protection PIN (IP PIN), or Secure Messaging. Returning users may still log in to all applications. We apologize for the inconvenience.



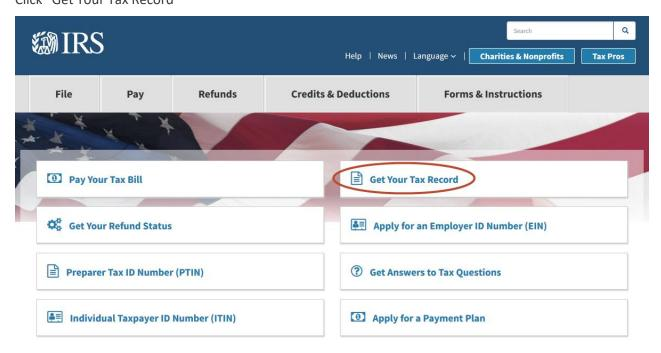
PTIN and FIRE users need a separate account in this system

- 4. Once you are signed in, select "Higher Education/Student Aid" as your reason and select the appropriate tax year
- 5. Print

ONLINE REQUEST FOR MAIL DELIVERY

This method may take up to 10 days for receipt of transcript.

1. Click "Get Your Tax Record" Click "Get Your Tax Record"



Phone: 816-235-1154

Fax:

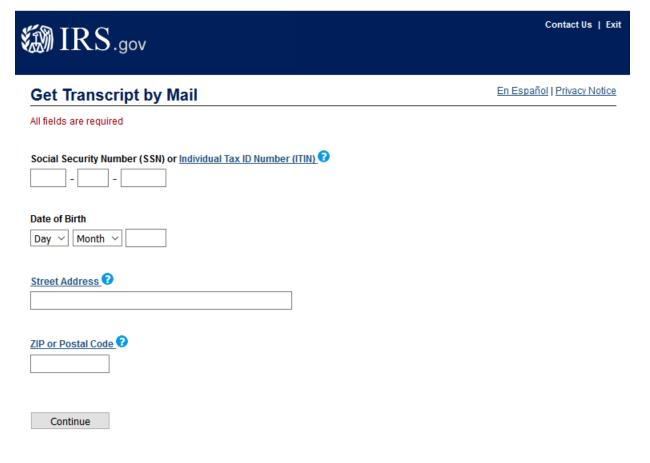
Toll Free: 1-800-775-UMKC

2. Click "Get Transcript by Mail"

Welcome to Get Transcript

English | Español | Chinese, Traditional | Korean | Russian | Vietnamese Individuals **Related Forms** Alert: How to File Get Transcript Online is unavailable for new users at this time. If About Form 4506 you already have an account, please continue the login process. • About Form 4506-T, Request for When to File Users can continue to access Get Transcript by Mail. We apologize Transcript of Tax Return for any inconvenience. Form 4506T-EZ, Short Form Request Where to File for Individual Tax Return Transcript Your Information • Formulario 4506T-EZ (SP), You can get various Form 1040-series transcript types online or by mail. If you need Formulario Abreviado para la Tax Record (Transcript) your prior year Adjusted Gross Income (AGI) to e-file, choose the tax return Solicitud de un Trasunto... transcript type when making your request. If you only need to find out how much you owe or verify payments you made within the last 18 months, you can view your Third Party Authorization **Related Websites** tax account. Students • Social Security Administration (SSA) The method you used to file your tax return, e-file or paper, and whether you had a balance due, affects your current year transcript availability. Note: If you need a Military • Free Application for Federal Student photocopy of your return, you must use Form 4506. Aid (FAFSA) **International Taxpayers Get Transcript Online Get Transcript by Mail Businesses and Self-Employed**

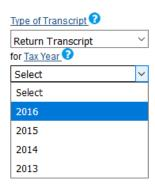
3. Complete requested information and click "Continue"



4. Select "Return Transcript" and the appropriate Tax Year; click "Continue"



Get Transcript by Mail



If successfully validated, tax filers can expect to receive a paper IRS Tax Return Transcript at the address included in their online request, within 5 to 10 business days from the time the online request was successfully transmitted to the IRS.

Note: IRS Tax Return Transcripts requested online cannot be mailed to an address other than the address on file with the IRS.